Traditional Health Workers: Oregon's Model




Community Health
Workers

Peer Support Specialists

Peer Wellness Specialists

Personal Health Navigators

Birth Doulas



Traditional Health Worker Types

- Community Health Worker: a trusted, trained community member who promotes, advocates and organizes for improved health in their communities.
- Peer Wellness Specialist: an individual who has lived experience with a psychiatric condition(s) plus intensive training, who works as part of a person-driven, health home team, integrating behavioral health and primary care to assist and advocate for individuals in achieving well-being.
- **Peer Support Specialist**: an individual who provide supportive services to a current or former consumer of mental health or addiction treatment.
- **Doula**: a birth companion who provides personal, nonmedical support to women and families throughout a woman's pregnancy, childbirth, and post-partum experience.
- **Personal Health Navigator**: an individual who provides information, assistance, tools and support to enable a patient to make the best health care decisions.

Oregon's Traditional Health Workers



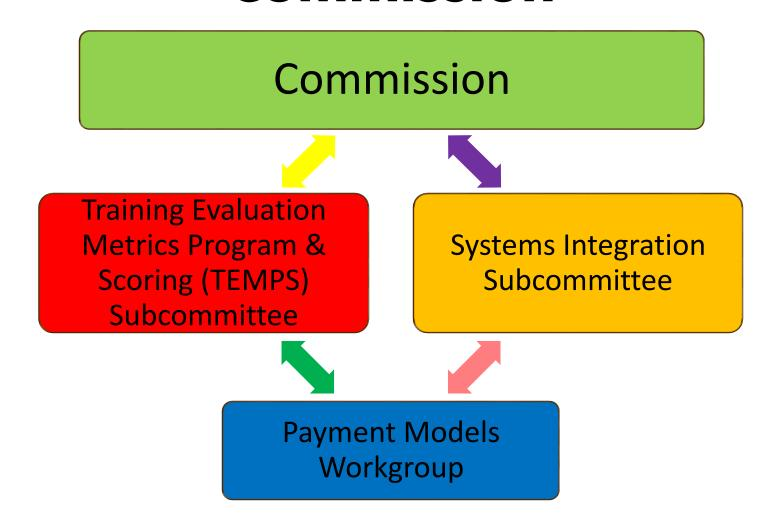
Traditional Health Workers

- Reduce costs associated with health care
- Understand and address the social determinants of health
- Address health disparities in culturally-appropriate ways
- Support integration and whole person care

An effective THW workforce consists of individuals

- from the community served
- who have shared "lived experiences"
- who are representative of the population served

Traditional Health Worker Commission



Oregon Traditional Health Worker Training & Certification

Training

- OHA-approved training provider offers core curriculum
- Assessment



Certification

- Certification application
- Registry Enrollment



Employment

- Clinics
- Hospitals
- CBOs
- Public Health



Continued Learning

- On-site training
- Continuing education

Examples for Integrating THWs

Setting: Primary Care

- Identifies diabetes disparity and related high utilization rates in specific community
- Designs program to integrate CHWs into clinic
- Provides training and supervision for optimal integration

FQHC

Community Health Worker

- CHWs receive specific training related to clinic needs (Diabetes selfmanagement, motivational interviewing, etc.)
- CHWs work with patients in clinic, homes and community settings
- CHWs educate and support patients and providers to increase equity and improve health

- Connects with CHW in clinic
- Attends Diabetes Self Management class
- Improves understanding and engagement in health care
- Better knowledge of health and services available to meet needs

Community Member

Examples for Integrating THWs

- **Setting:**
- **Primary Care**

- Funds grant proposal from community-based organization that pays for all training needed for a diverse community of doulas to become state certified as THW Doulas.
- Coordinates with CBO to refer state prioritized populations for THW Doula Services
- Referral for THW Doula services documented by licensed provider

THW Doula

- CBO assigns culturally matched THW Doula
- THW Doula provides 2 prenatal support visits, labor and birth care, and 2 postpartum visits
- Educates woman on healthy birth practices and helps her create a birth plan
- Also refers woman for prenatal education, mental health evaluation, and lactation consultant

- Becomes better informed and the support reduces her stress
- Improved birth outcomes and lower costs
- Receives culturally appropriate care which increases her satisfaction
- Receives treatment for depression
- Breastfeeding is successful and of longer duration

CCO

Community Member

Examples for Integrating THWs

- Partners with CBOs to conduct Community Assessment
- Identifies peer support disparity and related high utilization rates in demographic-specific community
- Subcontracts with CBO serving specific community
- Finances outreach, support activities, utilization within other systems (jail, child welfare, hospital, etc.)

Peer Support Specialists

- CBO trains Peers to provide support and navigation of systems
- Deploys Peers in this community
- Peer meets individuals where they're at and supports them in exploring new wellness and recovery goals
- Peer provides ongoing support and system navigation

Setting: Mental Health &/or Addictions

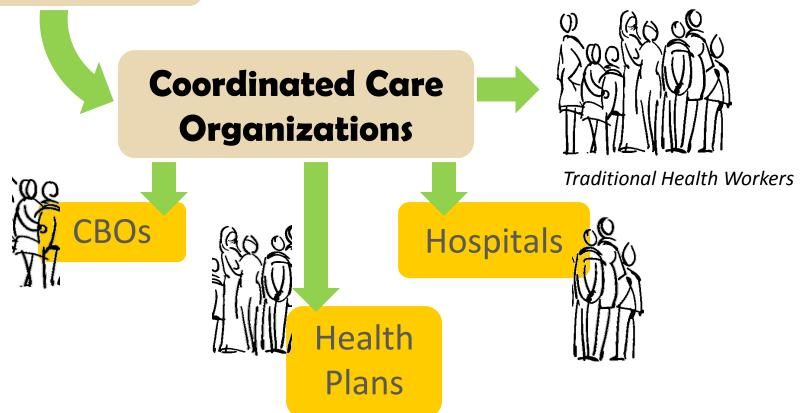
- Connects to other services if the person requests this type of support
- Receives culturally and linguistically appropriate services
- Receives regular checkins by the peer
- Engages in more appropriate utilization

Community Member

CCO/County



Some ways THWs can be paid through Medicaid



Resources

Office of Equity and Inclusion

http://www.oregon.gov/oha/oei/Pages/index.aspx

Tip Sheets for Working with THWs

http://www.oregon.gov/oha/OEI/Documents/Traditional-Health-Worker-Tip-Sheet-9-2016.pdf

Additional Resources for Oregon Expertise re: Traditional Health Workers

Community Health Workers

ORCHWA: www.orchwa.org

Birth Doulas

Oregon Doula Association, www.oregondoulas.org, Debra Catlin: debcatlin@aol.com

Addiction Peers

Addiction Counselor Certification Board of Oregon: http://www.accbo.com/

Mental Health Peers

FolkTime: www.Folktime.org